UNITED STATES SECURITIES AND EXCHANGE COMMISSION Washington, D.C. 20549

FORM 6-K

REPORT OF FOREIGN PRIVATE ISSUER PURSUANT TO RULE 13a-16 OR 15d-16 UNDER THE SECURITIES EXCHANGE ACT OF 1934

For the month of September 2019

Commission File Number: 001-38764

Aptorum Group Limited

17th Floor, Guangdong Investment Tower 148 Connaught Road Central Hong Kong (Address of principal executive office)

Indicate by check mark whether the registrant files or will file annual reports under cover of Form 20-F or Form 40-F:						
Form 20-F ⊠	Form 40-F □					
Indicate by check mark if the registrant is submitting the Form 6-K in paper as permitted by Regulation S-T Rule 101(b)(1): \Box						
ndicate by check mark if the registrant is submitting the Form 6-K in paper as permitted by Regulation S-T Rule 101(b)(7):						

The following exhibits are attached.

Exhibit	Description
99.1	Press Release dated September 9, 2019: Aptorum Group Limited Reports Financial Results and Business Update for the Six Months Ended June 30, 2019
99.2	Corporate Presentation
99.3	Press Release dated September 9, 2019: Aptorum Group Has Initiated IND-Enabling Studies For Its ALS-4 Small Molecule Candidate For The Treatment Of
	Infections Caused By Staphylococcus Aureus Including MRSA
99.4	Press Release dated September 9, 2019: Aptorum Group Announces the Development of Microbiome Drug Candidate Targeting Obesity and Repurposed
	<u>Drug Candidates Targeting Neuroblastoma</u>
	•
	1

SIGNATURES

Pursuant to the requirements of the Securities Exchange Act of 1934, the registrant has duly caused this report to be signed on its behalf by the undersigned, thereunto duly authorized.

Date: September 9, 2019

Aptorum Group Limited

/s/ Sabrina Khan Sabrina Khan

Chief Financial Officer

EXHIBIT INDEX

 Exhibit	Description
99.1	Press Release dated September 9, 2019: Aptorum Group Limited Reports Financial Results and Business Update for the Six Months Ended June 30, 2019
99.2	Corporate Presentation
99.3	Press Release dated September 9, 2019: Aptorum Group Has Initiated IND-Enabling Studies For Its ALS-4 Small Molecule Candidate For The Treatment Of
	<u>Infections Caused By Staphylococcus Aureus Including MRSA</u>
99.4	Press Release dated September 9, 2019: Aptorum Group Announces the Development of Microbiome Drug Candidate Targeting Obesity and Repurposed
	<u>Drug Candidates Targeting Neuroblastoma</u>
	3



Aptorum Group Limited Reports Financial Results and Business Update for the Six Months Ended June 30, 2019

NEW YORK, September 9, 2019 – Aptorum Group Limited ("Aptorum Group" or the "Company") (NASDAQ: APM), a biopharmaceutical company focused on the development of novel therapeutics to address global unmet medical needs, today provided a business update and announced financial results for the six months ended June 30, 2019

"During the first six months of 2019, Aptorum Group achieved a number of milestones. Across our pipeline, ALS-4, the drug candidate for the treatment of infections caused by *Staphylococcus aureus* including methicillin-resistant *Staphylococcus aureus* (MRSA), has been progressing well and already entered IND-enabling studies. The first series of GLP toxicology study has been completed and we plan to target the related IND submission around the first to second calendar quarter of 2020. After which, hybrid clinical studies are being designed and are planned to take place in North America. We are also excited to announce the investigation and development of two new preclinical drug candidates, CLS-1 and SACT-1, targeting obesity and neuroblastoma under our recently announced Claves and Smart-ACTTM platforms respectively. Under both platforms, Aptorum Group will continue to drive the discovery and development of new therapeutic candidates focused on unmet needs related to gastrointestinal microbiome and in the orphan diseases area," said Ian Huen, Founder and Chief Executive Officer of Aptorum Group. "To promote further exciting venture opportunities, on April 24, 2019, we entered into a Master Collaboration Agreement with Singapore based A*ccelerate Technologies Pte Ltd, the enterprise office of the government research institution Agency for Science, Technology and Research (A*STAR), pursuant to which the parties may contribute up to an aggregate of \$90 million cash and in-kind contributions to suitable startups. Through this agreement, Aptorum Group and A*ccelerate intend to jointly create a number of deep tech healthcare and life sciences based ventures in Singapore over the next five years."

Recent Business Updates

- Aptorum Group has commenced the investigational new drug (IND)-enabling studies for ALS-4, the small drug molecule candidate indicated for the treatment of infections caused by *Staphylococcus aureus* including methicillin-resistant *Staphylococcus aureus* (MRSA, a "super-bug") based on a novel anti-virulence approach.
- Claves Life Sciences Limited, a wholly owned subsidiary of Aptorum Group, established a novel therapeutic platform for the treatment of various diseases via modulation of the chemical signaling relating to gut microbiota. Investigation and development of a new preclinical drug candidate, CLS-1, targeting obesity have commenced with the view to commence IND enabling studies in 2020.
- Aptorum Group has established a new subsidiary, Smart Pharma, which operates its novel computational repurposed drug discovery, modeling and validation platform, i.e. the Smart-ACTTM platform. Abbreviated for Accelerated Commercialization of Therapeutics, Smart-ACTTM encompasses state-of-the-art technology to perform systematic screening and repurposing of approved drug molecules against thoughtfully selected therapeutic targets. Specifically, the Smart-ACTTM platform comprises of a network of modules and processes that simulate the effectiveness of drug molecules against diseases for outcome prediction and selection. The Smart-ACTTM platform will initially focus on the screening and repurposing of drug molecules for orphan diseases and diseases with other rare unmet medical needs. Under the Smart-ACTTM platform, computational screening has been completed for 1,615 marketed drugs against 3 therapeutic target proteins which are related to poor prognosis of neuroblastoma. The selected candidates under the SACT-1 program, which is looking for a cure for neuroblastoma, are currently being investigated and undergoing preclinical development.
- Aptorum Group, Aeneas Capital Limited and A*ccelerate Technologies Pte Ltd, the enterprise office of the Agency for Science, Technology and Research (A*STAR), signed a contribution agreement to co-create local deep tech start-ups in the healthcare and life sciences sector. Through this agreement, Aptorum Group and A*ccelerate intend to jointly create up to 20 deep tech ventures in Singapore over the next five years. These enterprises will leverage technologies co-developed by A*STAR research institutes and Aptorum Group. The parties agreed to contribute up to an aggregate of \$90 million in cash or in-kind contributions to create these ventures.



Upcoming Milestones

- For ALS-4, Aptorum Group anticipates filing an IND submission in the first or second calendar quarter of 2020 and a hybrid Phase 1 clinical study is currently planned in North America with both healthy volunteers and patients to obtain preliminary efficacy readout.

Financial Results for the Six Months Ended June 30, 2019

Aptorum Group reported a net loss of \$9.6 million for the six months ended June 30, 2019 compared to \$5.5 million for the same period in 2018. The increase in net loss in current period was driven by increase in research and development expenses, general and administrative fees and legal and professional fees.

Research and development expenses were \$2.7 million for the six months ended June 30, 2019 compared to \$1.3 million for the same period in 2018. The increase was primarily due to the incurred expenses for new sponsored research entered into with Universities in such period, and the full operation of research and development was started in the second half of 2018 which led to depreciation and increase in payroll expenses since second half of 2018.

General and administrative fees were \$3.2 million for the six months ended June 30, 2019 compared to \$2.2 million for the same period in 2018. The increase was mainly driven by increased headcount in the Group to support the business development, and the higher amounts of insurance expense incurred after the Company listed its securities on NASDAO.

Legal and professional fees were \$2.0 million for the six months ended June 30, 2019 compared to \$1.1 million for the same period in 2018. The increase in legal and professional fees was mainly due to the increasing need for consultancy services on various projects.

As of June 30, 2019, cash and marketable securities totaled approximately \$6.1 million and total equity was in excess of \$24.0 million.

On August 13, 2019, Aptorum Group entered into financing arrangements allowing the Company to access up to a total \$15.0 million in line of credit debt financing. As of the date of this release, the Company has not yet drawn down from this line of credit.

Aptorum Group expects that its existing cash and marketable securities, together with expected and committed cash from existing collaborations, will enable it to fund its operating and capital expenditure requirements to the end of 2020.

About Aptorum Group

Aptorum Group is a pharmaceutical company currently in the preclinical stage, dedicated to developing and commercializing therapeutic technologies to tackle unmet medical needs. The company is pursuing therapeutic projects in infectious diseases, gastroenterology, orphan diseases and other disease areas.

For more information about the Company, please visit www.aptorumgroup.com.

Forward-Looking Statements

This press release includes statements concerning Aptorum Group Limited and its future expectations, plans and prospects that constitute "forward-looking statements" within the meaning of the Private Securities Litigation Reform Act of 1995. For this purpose, any statements contained herein that are not statements of historical fact may be deemed to be forward-looking statements. In some cases, you can identify forward-looking statements by terms such as "may," "should," "expects," "plans," "anticipates," "could," "intends," "target," "projects," "contemplates," "believes," "estimates," "predicts," "potential," or "continue," or the negative of these terms or other similar expressions. Aptorum Group has based these forward-looking statements, which include statements regarding projected timelines for application submissions and trials, largely on its current expectations and projections about future events and trends that it believes may affect its business, financial condition and results of operations. These forward-looking statements speak only as of the date of this press release and are subject to a number of risks, uncertainties and assumptions including, without limitation, risks related to its announced management and organizational changes, the continued service and availability of key personnel, its ability to expand its product assortments by offering additional products for additional consumer segments, development results, the company's anticipated growth strategies, anticipated trends and challenges in its business, and its expectations regarding, and the stability of, its supply chain, and the risks more fully described in Aptorum Group's Form 20-F and other filings that Aptorum Group may make with the SEC in the future. As a result, the projections included in such forward-looking statements are subject to change. Aptorum Group assumes no obligation to update any forward-looking statements contained in this press release as a result of new information, future events or otherwise.



APTORUM GROUP LIMITED CONSOLIDATED BALANCE SHEETS (Stated in U.S. Dollars)

		As of June 30, 2019 (unaudited)	De	As of ecember 31, 2018
ASSETS		` ,		
Current assets:				
Cash	\$	4,466,741	\$	12,006,624
Restricted cash		-		14,100,614
Digital currencies		117,482		-
Accounts receivable		8,367		2,827
Inventories		33,911		30,642
Marketable securities, at fair value		1,669,096		1,014,338
Investments in derivatives		425,916		115,721
Amounts due from related parties		-		169,051
Due from brokers		109,134		818,968
Other receivables and prepayments		911,997		464,156
Total current assets		7,742,644		28,722,941
Property, plant and equipment, net		5,777,657		4,260,602
Non-marketable investments		7,112,180		7,094,712
Intangible assets, net		1,347,594		1,409,540
Amounts due from related parties		50,000		50,000
Long-term prepayments		2,048,570		3,417,178
Loan receivable		571,975		-
Other non-current asset		89,750		119,667
Total Assets	\$	24,740,370	\$	45,074,640
LIABILITIES AND EQUITY				
LIABILITIES				
Current liabilities:				
Amounts due to related parties	\$	3,512	\$	33,417
Accounts payable and accrued expenses		548,433		1,247,147
Finance lease payable, current portion		45,196		43,877
Warrant liabilities		-		753,118
Convertible debts		-		10,107,306
Total current liabilities		597,141		12,184,865
Finance lease payable, non-current portion		120,941		143,873
Total Liabilities	\$	718,082	\$	12,328,738
	Ψ	710,002	Ψ	12,320,730
Commitments and contingencies		-		-
EQUITY				
Class A Ordinary Shares (\$1.00 par value; 60,000,000 shares authorized, 6,597,362 shares issued and outstanding as at June 30, 2019 and 6,537,269 shares issued and outstanding as at December 31, 2018, respectively)	\$	6,597,362	\$	6,537,269
Class B Ordinary Shares (\$1.00 par value; 40,000,000 shares authorized, 22,437,754 shares issued and outstanding as at June 30, 2019 and December 31, 2018)		22,437,754		22,437,754
Additional paid-in capital		23,857,814		23,003,285
Accumulated other comprehensive gain (loss)		7,345		(1,484,688)
Accumulated deficit		(27,957,689)		(17,379,185)
Total equity attributable to the shareholders of Aptorum Group Limited	_	24,942,586		33,114,435
Non-controlling interests		(920,298)		(368,533)
Total equity	_	24,022,288		32,745,902
Total Liabilities and Equity	c		<u></u>	
Total Elabilities and Equity	\$	24,740,370	\$	45,074,640



APTORUM GROUP LIMITED CONSOLIDATED STATEMENTS OF OPERATIONS AND COMPREHENSIVE INCOME (LOSS) (Stated in U.S. Dollars)

		For the six months ended June 30,		
		2019		
P	(unaudited)	(u	2018 naudited)
Revenue	¢	220.702	φ	20,002
Healthcare services income	\$	239,792	\$	26,662
Operating expenses				
Costs of healthcare services		(371,218)		(22,749)
Research and development expenses		(2,714,217)		(1,342,179)
General and administrative fees		(3,232,916)		(2,238,025)
Legal and professional fees		(2,008,774)		(1,063,032)
Other operating expenses		(120,788)		(235,413)
Total operating expenses		(8,447,913)		(4,901,398)
Other loss				
Gain on investments in marketable securities, net		315,977		_
Gain on non-marketable investment		1,147,199		_
Gain (loss) on investments in derivatives, net		310,195		(359,844)
Realized gain on sale of digital currencies		12,334		-
Changes in fair value of warrant liabilities		(866,300)		-
Gain on extinguishment of convertible debts		1,198,490		_
Interest expense, net		(3,678,566)		(301,362)
Sundry income		128,444		-
Total other loss, net	_	(1,432,227)		(661,206)
Net loss	\$	(9,640,348)	\$	(5,535,942)
Less: net loss attributable to non-controlling interests		(551,877)		(47,570)
Net loss attributable to Aptorum Group Limited	\$	(9,088,471)	\$	(5,488,372)
Net loss per share – basic and diluted	\$	(0.31)	\$	(0.20)
Weighted-average shares outstanding – basic and diluted		28,978,151		27,864,135
Net loss	\$	(9,640,348)	\$	(5,535,942)
Other Comprehensive income (loss)		Ì		
Unrealized loss on investments in available-for-sale securities		-		(178,027)
Exchange differences on translation of foreign operations		2,000		167
Other Comprehensive income (loss)		2,000		(177,860)
Comprehensive loss		(9,638,348)		(5,713,802)
Less: comprehensive loss attributable to non-controlling interests		(551,877)		(47,570)
Comprehensive loss attributable to the shareholders of Aptorum Group Limited		(9,086,471)		(5,666,232)
Ę.				



Contact

Investor relations:

Tel: +852 2117 6611

Email: investor.relations@aptorumgroup.com


Media:

Tel: + 852 2117 6611

Email: in fo@aptorum group.com



Facilitating Life Science Innovations to Serve Unmet Medical Needs



DISCLAIMER

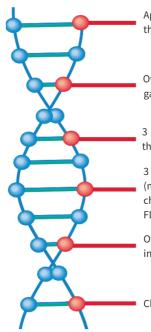
Certain information included in this presentation and other statements or materials published by Aptorum Group Limited (the "Company") are not historical facts but are forwardlooking statements.

These forward-looking statements refer in particular to the Company's management's business strategies, its expansion and growth of operations, future events, trends or objectives and expectations, which are naturally subject to risks and contingencies that may lead to actual results materially differing from those explicitly or implicitly included in these statements. Forward-looking statements speak only as of the date of this presentation and, subject to any legal requirement, the Company does not undertake to update or revise the forward-looking statements that may be presented in this document to reflect new information, future events or for any other reason and any opinion expressed in this presentation is the following statement of the following statement ofis subject to change without notice. Such forward looking statements are for illustrative purposes only. Forward-looking information and statements are not guarantees of future performances and are subject to various risks and uncertainties, many of which are difficult to predict and generally beyond the control of the Company. These risks and uncertainties include among other things, the uncertainties inherent in research and development of new products, including future clinical trial results and analysis of clinical data (including post-marketing data), decisions by regulatory authorities, such as the Food and Drug Administration or the European Medicines Agency, regarding whether and when to approve any drug, device or biological application that may be filed for any such product candidates as well as their decisions regarding labelling and other matters that could affect the availability or commercial potential of such product candidates.

This presentation does not constitute an offer to sell or solicitation of an offer to buy securities of the Company. This presentation accordingly does not contain the information that would be required in a prospectus or offering memorandum intended to be distributed to persons in an offering of securities of the Company.

 $For illustrative \ purposes \ only. \ There \ is \ no \ guarantee \ of \ any \ project \ being \ completed \ or \ having \ a \ specific \ outcome.$

INVESTMENT HIGHLIGHTS



Aptorum Group (Nasdaq: APM) is a biopharmaceutical company focused on development of novel therapeutics for unmet medical needs, with a current market capitalization of over USD 400 million

Over 15 therapeutic candidates under development in areas including infectious diseases, gastrointestinal microbiome, drug repurposing for orphan diseases and amongst others

3 therapeutic candidates expected to reach clinical phases over Q2 - Q4 2020. Lead programs for the treatment of (i) *S. aureus* (incl MRSA) infections, (ii) obesity, (iii) neuroblastoma

3 major pillars of drug discovery platforms: (i) targeting bacterial infections using an anti-viruluence (non-bactericidal) approach (ii) targeting over 70 potential therapeutic targets via the modulation of the chemical signaling of gut microbiota, and (iii) deploying computational and high throughput screening of FDA approved therapeutics against over 7,000 potential orphan cancer targets

Over 40 staff, clinical advisors and consultants with vast experience in drug development and clinical trials including US FDA, EMA and NMPA (formerly known as CFDA) purposes

Clinical trials and development sites based in North America and Asia

TEAM

Leadership



MR. IAN HUEN Founder, Chief Executive Officer and Executive Director

- Over 15 years in global asset management
- US healthcare equity research analyst at Janus Henderson Group
 Trustee board member of Dr. Stanley Ho Medical Development Foundation
- · CFA, Princeton University, U.S. (Econ)



MR. DARREN LUI lent, Chief Business Officer and Executive Director

- Over 13 years in global capital market
- Extensive exposure in UK, Singapore, US, etc.
 ICAS, CFA & Associate of Chartered Institute of Securities & Investments (UK)
- First-Class Honors from Imperial College (Biochemistry)



DR. CLARK CHENG Chief Medical Officer and Executive Director

- Almost 10 years working in Raffles Medical Group as Operations
- Director and Deputy General Manager

 Received medical training at the University College London in 2005 & obtained membership of the Royal College of Surgeons of Edinburgh in 2009

 • MBA, University of Iowa, U.S.



MISS SABRINA KHAN Chief Financial Officer

- Almost 10 years serving US & Asian healthcare companies
- · Extensive experience in business development, restructuring, US & Asian IPO, and M&A deals

 Solid accounting experience gained from Big 4

 Advanced China Certified Taxation Consultant

- CPA, University of Hong Kong (BBA(Acc & Fin))



DR. THOMAS LEE WAI YIP Head of Research and Development

- Former Assistant Professor at The Chinese University of Hong Kong (CUHK) specialized in drug delivery and formulation
- development

 10 years from Novartis & Celgene

 B.Pharm.(Hons), CUHK; Ph.D. in Pharmaceutical Sciences (Drug Delivery), the University of Wisconsin-Madison



DR. ANGEL NG SIU YAN

- Research Officer cum Project Manager at The University of Hong Kong (HKU) towards cadaveric trial for a novel soft robotics medical device

 Former Project Manager at Hong Kong Science & Technology
- Parks Corporation and CUHK
 B.Sc (Hons), HKU; M.Sc in Composite Materials, Imperial College London; Ph.D. in Mechanical Engineering, HKU

Independent Non-Executive Directors



PROFESSOR DOUGLAS ARNER Independent Non-Executive Director Kerry Holdings Professor in Law, HKU



DR. JUSTIN WU Independent Non-Executive COO of CUHK Medical Centre



DR. MIRKO SCHERER Independent Non-Executive CEO of CoFes China



MR. **CHARLES BATHURST** dent Non-Executive Director Founder of Summerhill Advisors Limited

4

 $For illustrative \ purposes \ only. \ There \ is \ no \ guarantee \ of \ any \ project \ being \ completed \ or \ having \ a \ specific \ outcome.$



TEAM

Pharmaceutical Development Team



DR. KWOK CHOW Canada Based Development Team and Advisor

- President of Covar Pharmaceuticals Inc. and
- Power Pharma Coating Inc
 Former Senior Director at Global PDS
 Technology and Alliances at Patheon Inc.
- Formerly employed at Glaxo
 B.S. in Pharmacy, the University of Minnesota;
 Ph.D. in Industrial Pharmacy, the University of Toronto



MR. AUSTIN FREEDMAN Canada Based Development Team and Advisor

- Executive Director of Pharmaceutical Development at Covar Pharmaceuticals Inc.
- Formerly employed at Glaxo, Apotex and Patheon
- Member of the Royal Pharmaceutical Society
 B.Pharm. (Hons.), the University of London



DR. HERMAN LAM Canada Based Development Tea and Advisor

- Director of Analytical Development at Covar
- Pharmaceuticals Inc.
- CEO of Powder Coating Pharma, Inc.
 Former Principle Investigator at Glaxosmithkline
 B.Sc. in Chemistry, the University of Toronto;
 Ph.D. in Chemistry, York University, Canada.



DR. MARY MAZUR MELNYK Canada Based Development Team and Advisor

- Regulatory Consultant
 M.Sc. in Medical Sciences/ cell and Microbiology, McMaster University; Ph.D. in Molecular Biology/ Biochemistry/Toxicology, York University, U.S.



ALBERT CHOW

Chief Executive Officer & Executive Director at

- Aptorum Pharmaceutical Development Ltd. • Former professor at School of Pharmacy, CUHK
- · Former independent Non-Executive Director, Jacobson Pharma Group
 M.Sc. in Pharmaceutical Chemistry, and Ph.D. in
- Physical Pharmaceutics, University of Toronto



DR JOHN LI

MChem, The University of Sheffield; Ph.D. in Organic Chemistry, The University of Leeds



DR. DANIEL POON

Technical Manager

B.Sc in Chemistry, HKUST; Ph.D. in Pharmacy, CUHK



YANNY CHAN

Senior Scientist

M.Sc. in Materials Science and Nanotechnology, and Ph.D. in Biology and Chemistry, City University of Hong Kong



SOPHIA TSANG

Senior Scientist (Chemistry)

B.Sc (Hons) in Chemistry, The University of Auckland; Ph.D. in Organic Chemistry, The University of Auckland



TEAM

Clinical Advisor



NISHANT AGRAWAL Professor of Surgery, School of Medicine, University of Chicago



HENRY CHAN LIK YUEN Associate Dean, Faculty of Medicine, CUHK



PHILIP W.Y. CHIU Professor, Department of Surgery, Institute of Digestive Disease, CUHK

DR. FRANCIS SZELE



DR.

VINCENT MOK CHUNG TONG Head of Division of Neurology, Dept of Medicine & Therapeutics, CUHK

Consultants, Advisors and Principal Investigators

DR. KEITH CHAN



Consultant

Adjunct professor and advisor at the
Research Center for Drug Discovery,
National Yang Ming University in Taipel;
Former Division Director of Office of
Generic Drugs, US FDA

- Co-founder of Globomax LLC
- Formerly employed at Ciba-Geigy



DR. LAWRENCE BAUM Senior Scientific Adviso Hon Asso Professor Department of Psychiatry, The University of Hong Kong



Asso, Professor, Department of Physiology, Anatomy & Genetics, University of Oxford; Asst. Professor, Subventricular Zone, Northwestern University; Ph.D. in Biology, The University of Pennsylvania, U.S.



DR. RICHARD KAO Asso Professor Department of Microbiology, The University of Hong Kong

Technology assessment committee



YU KWOK HEI Scientific Assessment Committee Member

Research Associate, Tabar Lab, Memorial Sloan Kettering Cancer Center, New York City, New York, USA



KWOK Scientific Assessment

Committee Membe Asst. Professor, Department of Mechanical Engineering, The University of Hong Kong



Y. K. CHAN Scientific Assessment Committee Member Asst. Professor, Department of

Otorhinolaryngology, CUHK



ко но Scientific Assessment Committee Member

Asst. Professor, Department of Medicine and Therapeutics, CUHK



WONG HEI Scientific Assessment Committee Member

Asst. Professor, Department of Medicine and Therapeutics, CUHK



WU KA KEI Scientific Assessment

Committee Member
Asso. Professor, Department of Anaesthesia and Intensive Care, CUHK


For illustrative purposes only. There is no guarantee of any project being completed or having a specific outcome.





APTORUM'S 3 core pillars of therapeutic discovery and development, focused on novel therapeutics for unmet medical needs

Ever expanding universe of proprietary intellectual property in relation to our pipeline products







Pioneering druggable platform in gastrointestinal microbiome

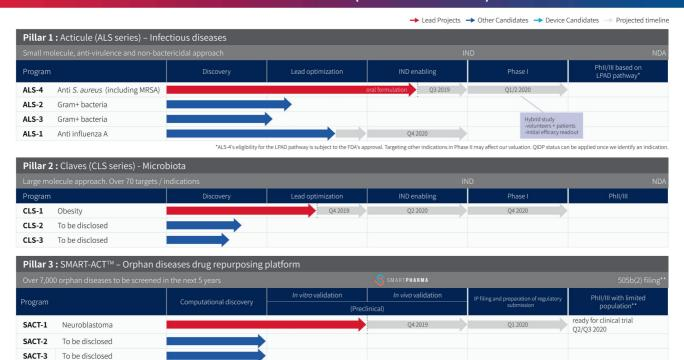
Accelerating drug development for orphan diseases via systematic drug repurposing







PROJECT PORTFOLIO (3 MAJOR PILLARS)



For illustrative purposes only. There is no guarantee of any project being completed or having a specific outcome.



** Subject to FDA's approval.

PROJECT PORTFOLIO (OTHERS)



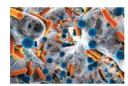
Program	Modality	Indication	Discovery	Lead optimization
NLS-1	Small molecule	Endometriosis		
VLS-2	Small molecule	Alzheimer's & Parkinson's disease	$\qquad \Longrightarrow \qquad$	
SPLS-1	Small molecule	Liver cancer		

Program	Modality	Indication	Lab-based phantom trial	Animal trial
SLS-1	Robotic catheter platform for intra-operative MRI-guided cardiac catheterization	Heart rhythm disorders		

For illustrative purposes only. There is no guarantee of any project being completed or having a specific outcome.



OVERVIEW OF OUR LEAD PROJECTS



A small molecule anti-virulence (non-bactericidal) drug for the treatment of infections caused by *Staphylococcus* aureus including MRSA. It disarms the bacteria by inhibition of the production of staphyloxanthin, the golden pigment covering the bacteria, which makes it resistant to attack from reactive oxygen species (ROS) employed by phagocytic cells and neutrophils. Without the pigment, the bacteria are highly susceptible to host immune clearance.

Population affected:

53 million people worldwide carry MRSAi.

For example, in U.S., ~126,000 hospitalizations are due to MRSA yearly, where severe infections occur in ~94,000 people each year and are associated with ~19,000 deaths".

Global Market Size in 2016: USD 2.97 billion

Expected Global Market Size by 2025: USD 3.91 billionⁱⁱⁱ.

ALS-4



A macromolecule that modulates the chemical signaling of gut microbiota for the treatment of obesity. CLS-1 is an orally administered non-absorbable macromolecule that binds a metabolite excreted by gut microbiota with high affinity and specificity. In this way, the absorption of this particular metabolite, which is linked to obesity, can be inhibited.

Population affected:

i. Roche Annual report 2017, https://www.roche.com/dam/jcr.78519d71-10af-4e02-b490-7b464835edb8/en/ar17e_pdf; ii. emedicinehealth: NRSA https://www.emedicinehealth.com/mrsa_infection/article_em.htm#how_common_is_mrsa iii. Healthcare Drive: Global Methicillin-resistant. Staphylococcus Aureus (MRSA) Drugs Market Analysis and Forecast Predictions, https://www.healthcaredrive.com/press-release/20180405-global-methicillin-resistant-staphylococcus-aureus-msa-drugs-market-analysis

Obesity is known to be a major worldwide public health problem that affects more than 1.9 billion adults in 2018, which means 39% of adults are considered obesity and overweight.

By 2025, global obesity prevalence will reach 18% in men and surpass 21% in women; severe obesity will surpass 6% in men and 9% in women

Global Market Size in 2018: USD 6.14 billionⁱⁱ.

Expected Global Market Size by 2026: USD 9.9 billion".

CLS-1

articles/PMC5933040; ii. Obesity Treatment Market To Reach USD 19.90 Billion By 2026, https://www.globenewswire.com/news--Reports-And-Data.html i. The Gut Microbiome Profile in Obesity: A Systematic Review, https://www.ncbi.nlm.nih.gov/pmc/articl release/2019/06/06/1865530/0/en/Obesity-Treatment-Market-To-Reach-USD-19-90-Billion-By-2026-Repp



repurposed drugs targeting three important therapeutic target proteins related to poor prognosis of neuroblastoma.

Small molecule

Population affected:

In the US, approximately 700 children and adolescents younger than 20 years of age are diagnosed with tumors of the sympathetic nervous system each year, of which approximately 650 are neuroblastomas.

The incidence of neuroblastoma is 10.2 cases per million children under 15 years of ageⁱⁱ.

Neuroblastoma accounts for approximately 15% of all cancer-related deaths in the pediatric population".

Market Size:

Global Market Size in 2017: USD 2.6 billion

Expected Global Market Size by 2023: approx. USD 3.23 billion (at CAGR of 3.7%)

SACT-1

All conclusory statements on this slide are based on Aptorum's internal tests/experimentation and has not yet been verified by clinical trials or third party testing.



 $For illustrative \ purposes \ only. \ There \ is \ no \ guarantee \ of \ any \ project \ being \ completed \ or \ having \ a \ specific \ outcome.$

OVERVIEW OF OUR LEAD PROJECTS



A small molecule that targets nucleoproteins for the treatment of infections caused by Influenza A. Influenza A nucleoprotein is an essential protein for the proliferation of the influenza virus. ALS-1 causes the aggregation of nucleoprotein and this prevents the aggregated nucleoprotein from entering the nucleus and triggers the replication of the virus.

Population affected:


Annual epidemics estimated to result in \sim 3-5 million cases of serious influenza infections, causing about 290,000-650,000 deaths each year, around 50-80% of influenza infections are

Market Size:

Global Market Size in 2016: USD 0.60 billion

Expected Global Market Size by 2025: USD 1.2 billion

i. WHO: Influenza (Seasonal), http://www.who.int/en/news-room/fact-sheets/detail/influenza-(seasonal); ii. WHO Global circulation of influenza viruses, http://apps.who.int/flumart/Default?ReportNo iii Bloomberg. New Drugs Are Coming to Fight Nasty Flu Seasons (9 Feb 2018), https://www.bloomberg.com/news/articles/2018-02-08/flu-relief-is-coming-as-successors-to-aging-tamiflu-near-market



Population affected:

~176 million women globally (≈1 in 10 women during their reproductive

~30-40% of women with endometriosis are subject to risk of infertility and may develop complications during pregnancy".

Market Size:

Market Size in 2015: USD 1.72 billion (across the 7 major countries)**.

Expected Market Size by 2025: just over USD 2 billion (across the 7 major countries)...

i. Endometriosis.org: Facts about endometriosis, http://endometriosis.org/resources/articles/facts-about-endometriosis, ii. Washington University Physicians, "Endometriosis", https://endometriosis and fertility-worsen's accounts of healthcare", Human Reproduction, Volume 31, Issue 3, March 1, 2016, Pages 554-562, January 11, 2016, https://doi.org/10.1033/humrep/dev337; iii. R&D: Endometriosis Market Expected to Surpass \$2 Billion by 2025 (11 Nov 2016) – By Global Data. List of 7 major countries: the US, France, Germany, Italy, Spain, the UK and Japan, https://www.idmag.com/news/2016/11/endometriosis-market-expected-surpass-2-billion-2025



NLS-2

A natural supplement derived from Chinese yam for the relief of menopausal symptoms. NLS-2 was shown to stimulate estradiol biosynthesis and induce estradiol and progesterone secretion. It counteracts the progression of osteoporosis and augment bone mineral density; and improve cognitive functioning.

Population affected:

1.2 billion postmenopausal women projected by the year 2030.

85% of postmenopausal women experience menopause-related symptoms in their lifetime".

Market Size:

Global Market Size in 2019: USD 17.1 billion

Expected Global Market Size by 2025:

i. Cancer Incidence and Survival among Children and Adolescents: United States SEER Program: 1975-1995, https://seer.cancer.gov/archive/publications/child/hood/child/hood-monograph.pdf; ii. Neuroblastoma, https://www.ncbi.nlm.nih.gov/pmc/articles/PMC3668791; iii. Neuroblastoma Market Global Industry Perspective, Comprehensive Analysis, Size, Share, Growth, Trends, and Forecast 2019 – 2023, https://www.medgadget.com/2019/06/neuroblastoma-market-global-industry perspective.comprehensive-analysis-size-share-growth-trends-and-forecast-2019-2023.https://www.medgadget.com/2019/06/neuroblastoma-market-global-industry perspective.comprehensive-analysis-size-share-growth-trends-and-forecast-2019-2023.https://www.medgadget.com/2019/06/neuroblastoma-market-global-industry perspective.comprehensive-analysis-size-share-growth-trends-and-forecast-2019-2023.https://www.medgadget.com/2019/06/neuroblastoma-market-global-industry perspective.comprehensive-analysis-size-share-growth-trends-and-forecast-2019-2023.https://www.medgadget.com/2019/06/neuroblastoma-market-global-industry perspective.comprehensive-analysis-size-share-growth-trends-and-forecast-2019-2023.https://www.medgadget.com/2019/06/neuroblastoma-market-global-industry perspective.comprehensive-analysis-size-share-growth-trends-and-forecast-2019-2023.https://www.medgadget.com/2019/06/neuroblastoma-market-global-industry-perspective.comprehensive-analysis-share-growth-trends-and-forecast-2019-2023.https://www.medgadget.com/2019/06/neuroblastoma-market-global-industry-perspective-comprehensive-analysis-share-growth-trends-and-forecast-2019-2023.https://www.medgadget.com/2019/06/neuroblastoma-market-global-industry-perspective-comprehensive-analysis-share-growth-trends-analysis-share-growth-trends-analysis-share-growth-trends-analysis-share-growth-trends-analysis-share-growth-trends-analysis-share-growth-trends-analysis-share-growth-trends-analysis-share-growth-trends-analysis-share-growth-trends-analysis-share-growth-trends-analysis-share-growth-trends-analysis-share-

All conclusory statements on this slide are based on Aptorum's internal tests/experimentation and has not yet been verified by clinical trials or third party testing.



APTORUM FOCUSES ON UNMET MEDICAL NEEDS AND ORPHAN DISEASES

	Unmet medical needs	Orphan (rare) diseases			
FDA criteria	"Filling an unmet medical need is defined as providing a therapy where none exists or providing a therapy which may be potentially better than available therapy" $^{\scriptscriptstyle 1}$	"defined as those intended for the safe and effective treatment, diagnosis or prevention of rare diseases/disorders that affect fewer than 200,000 people in the U.S., or that affect more than 200,000 persons but are not expected to recover the costs of developing and marketing a treatment drug".			
Estimated number of cases	Not limited as filing an unmet medical need to the FDA include therapeutics which may be potentially better than available therapy.	 An estimated 7,000 orphan diseases³ An estimated 25-30 million³ people in the US are living with an orphan disease³ 			
Regulatory incentives	Include Breakthrough Therapy ^a and Fast Track ¹ designations in the U.S.; Sakigake designation in Japan ⁵ ; and Priority Medicines (PRIME) scheme ⁶ , accelerated assessment ⁷ , and conditional marketing authorization ⁸ in Europe A drug that receives FDA Fast Track designation is eligible for: More frequent meetings and communication with FDA ¹ Eligibility for Accelerated Approval and Priority Review ¹ Rolling Review for BLA or NDA ¹	 FDA's Orphan Drug Designation Program and Orphan Products Grant Program provides the following incentives^{3,10}: Phase I clinical investigations may receive up to \$200,000 per year for up to three years and Phase II and Phase III clinical investigations, may receive up to \$400,000 of total costs per year for up to four years Exclusivity – The first sponsor of a designated orphan drug to obtain FDA marketing approval for the designated rare disease or condition receives seven years of marketing exclusivity Tax credit – A sponsor may claim as tax credits half of the qualified clinical research costs for a designated orphan product Waiver of Prescription Drug User Fees – The sponsor's fee as prescribed by the Prescription Drug User Fee Act (PDUFA Fees) at the time of submitting a marketing application to FDA are waived for a designated product 			
Aptorum's strategic angle	Aptorium's feam has expertise and drug development experience in ordnan diseases and unmet medical needs				

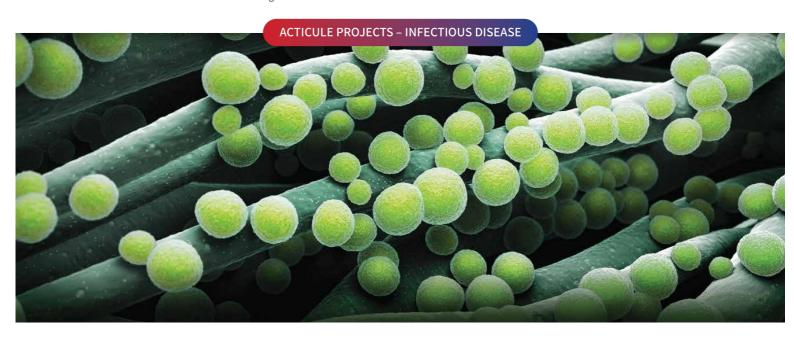
1. https://www.fda.gov/patients/fast-track-breakthrough-therapy-accelerated-approval-priority-review/fast-track; 2. https://www.fda.gov/patients/fast-track-breakthrough-therapy-accelerated-approval-priority-review/breakthrough-therapy; 5. https://www.mhlw.go.jp/english/policy/health-medical/pharmaceuticals/140729-01.html; 6. https://www.ma.europa.eu/human-regulatory/research-development/prime-priority-medicines; 7. https://www.ema.europa.eu/en/human-regulatory/marketing-authorisation/accelerated-assessment; 8. https://www.ema.europa.eu/en/human-regulatory/marketing-authorisation/accelerated-assessment; 8. https://www.ema.europa.eu/en/human-regulatory/marketing-authorisation/ocnditional-marketing-authorisation/solf-marketing-authori

For illustrative purposes only. There is no guarantee of any project being completed or having a specific outcome.





Facilitating Life Science Innovations to Serve Unmet Medical Needs



EXECUTIVE SUMMARY: ACTICULE PROJECTS



- Aptorum's lead program ALS-4 is an anti-virulent, non-bactericidal drug candidate for Staphylococcus aureus infections including MRSA¹
- Unlike all major treatments on the market², ALS-4 relies on an anti-virulent non-bactericidal approach¹, potentially reducing significant risks of developing *S. aureus* resistance
- IND-enabling studies commenced in Q2 2019, Targeting IND submission by Q1/2 2020
- Upon IND approval, a hybrid Phase I clinical study to commence in 2020 in North America to obtain preliminary efficacy readout
- Targeting to submit written request for approval under the newly established LPAD regulatory pathway (Limited Population Pathway for Antibacterial and Antifungal Drugs), to expedite marketing approval and commercialization

ALS-1

- A unique antiviral therapeutic against Influenza A that has a more upstream target than Tamiflu which is shown to be more effective in vitro1
- Viral resistance to Tamiflu and other neuraminidase inhibitors has risen rapidly in recent years³
- ALS-1 has a distinct mechanism of action compared with Tamiflu and Xofluza^{1,4}

ALS-2 / ALS-3

- Additional novel anti-virulent, non-bactericidal approach therapeutics targeting Gram-positive bacteria¹
- In discovery/lead optimization stage and generating good traction towards doing IND-enabling studies¹

1. Based on Aptorum's internal tests/experimentation and has not yet been verified by clinical trials or third party testing; 2. P T. 2016 Feb; 41(2): 126–128; 3. Influenza Antiviral Medications: Summary for Clinicians. CDC. https://www.cdc.gov/flu/professionals/antivirals/summary-clinicians.htm; 4. Nat Biotechnol. 2010 Jun;28(6):600-5

RECENT DEALS IN INFECTIOUS DISEASE

- In 2014, Merck's acquisition of Cubist Pharmaceuticals, a large developer of antibiotics, for USD 8.4bn³
- In 2018, Roivant's licensing of Intron's Phase II asset for USD 667.5m in upfront and milestone payments⁴

1. Clin Microbiol Rev. 2012 Apr;25(2):362-86; 2. "Methicillin-resistant Staphylococcus Aureus (MRSA) Drugs Market - Global Industry Analysis, Size, Share, Growth, Trends, and Forecast, 2017-2025" (2018). Transparency market research; 3. https://dealbook.nytimes.com/2014/12/08/merck-agrees-to-acquire-drug-maker-cubist-for-9-5-billion/; 4. https://www.prnewswire.com/news-releases/roivant-sciences-and-intron-bio-sign-licensing-deal-for-novel-anti-superbugs-biologic-sal200-300753307.html

For illustrative purposes only. There is no guarantee of any project being completed or having a specific outcome.



ALS-4: APPROVED DRUGS FOR MRSA INFECTIONS

Frequently prescribed antibiotics for MRSA infections¹

Product (Company)	Antibiotic Class	Indication(s)	RoA	Dosw	Cost of Treatment (duration)	Notes
Vancomycin (Generic)	Glycopeptide	Severe infections caused by MRSA	IV / oral*	2g/day	USD 101-144 (7-10 days)	Currently, the most frequently prescribed antibiotic for MRSA-suspected infections ^{3,2} In Clinical use for >60 years ^{3,} vancomycin-resistant <i>S. aureus</i> (VRSA) was first discovered in 2002 ⁴
Daptomycin (Merck)	Lipopeptide	ABSSSI, S. aureus bacteremia	IV	4-6mg/kg/day	USD 6,736-23,710 ⁵ (14-42 days)	 In clinical use since 2003⁶ Daptomycin resistance described in <i>S. aureus</i> as early as 2006⁷
Linezolid (Pfizer)	Oxazolidinone	ABSSSI, CABP, HABP, uSSSI	IV / oral	0.8-1.2g/day	IV: USD 1,920-5,376 Oral: USD 2,978-11,429 (10-14 days)	In clinical use since 2003 ⁸ . Entirely synthetic, not expected to develop clinical resistance ⁹ Linezolid resistance encountered clinically since 2010 ⁹
Ceftaroline fosamil (Actavis)	Cephalosporin	ABSSSI, CABP	IV	1.2g/day	USD 1,831-5,127 (5-14 days)	In clinical use since 2010 ¹⁰ Ceftaroline resistance encountered clinically since 2016 ¹¹
Tigecycline (Pfizer)	Glycycycline	ABSSSI, CABP, CIAI	IV	0.1-0.2mg/day	USD 1,888-4,977 (5-14 days)	 In clinical use since 2005¹² Tigecycline resistance encountered clinically in developing countries since 2017^{13,14}
Televancin (Theravance Biopharma)	Lipoglycopeptide	ABSSSI, HABP, VABP	IV	10mg/kg/day	USD 3,002-10,568 (7-21 days)	In clinical use since 2009 ¹⁵ Vancomycin resistance leads to a 4-8x increase in telavancin MIC (minimum inhibitory concentration) ¹⁶

ABSSS! acute bacterial skin and skin structure infection; CABP: community-acquired bacterial pneumonia; HABP: hospital-acquired bacterial pneumonia; CIAI: complicated intra-abdominal infection; VABP: ventilator-associated bacterial pneumonia; Only for intestinal infections;

1. Reproduced from "Companies Take Aim at MRSA Infections" P.T. 2016 Feb; 41(2): 126–128; 2. Clin Infect Dis. 2011 Feb 1;52(3):e18-55; 3. Clin Infect Dis. 2006 Jan 1;42 Suppl 1;55–12; 4. Centers for Disease Control and Prevention. https://www.accessodata.fda.gov/drugsatfda_docs/nda/2003/21-572_Cubicin.cfm; 7. Int J Antimicrob Agents. 2006 Cet;28(4):280-7;8. FDA. https://www.accessdata.fda.gov/drugsatfda_docs/nda/2003/21-572_Cubicin.cfm; 7. Int J Antimicrob Agents. 2006 Cet;28(4):280-7;8. FDA. https://www.accessdata.fda.gov/drugsatfda_docs/nda/2002/21-1309003_21131s003_21131s003_21131s003_27yoxTOC.cfm; 9. Pharmacetricals (Basel). 2010. Jul; 3(7): 1988-2006; 10. FDA. https://www.accessdata.fda.gov/drugsatfda_docs/nda/2001/200327origls000toc.cfm; 11. J Antimicrob Agents. 2010. Jul; 3(7): 1988-2006; 10. FDA. https://www.accessdata.fda.gov/drugsatfda_docs/nda/2001/200327origls000toc.cfm; 13. J Antimicrob Agents. 2010. Jul; 3(7): 1988-2006; 10. FDA. https://www.accessdata.fda.gov/drugsatfda_docs/nda/2009/02110s000TOC.cfm; 16. Clin Infect Dis. 2015 Sep 15;61 Suppl 2:558-68.

ALS-4: ADDRESSING THE SHORTFALL OF VANCOMYCIN

VANCOMYCIN

- Generic antibiotic that is the most frequently prescribed for MRSA-suspected infections^{1,2}
- After >60 years³ of clinical use, its use against *S. aureus* is becoming limited. Vancomycin has been shown to have slow $bacteric idal\ activity, poor\ antistaphylococcal\ activity, poor\ tissue\ penetration, and\ high\ rates\ of\ infection\ relapse {}^{4.5,6,7.8,9}$
- The shortcomings of vancomycin has been compounded since the discovery of vancomycin-resistant S. aureus (VRSA) in 2002¹⁰
- Vancomycin is not orally bioavailable and must be administered intravenously in order to treat systemic infections^{11,12}. Oral vancomycin is only effective for treating local intestinal infections. Therefore, for MRSA-suspected infections oral vancomycin is only indicated for the treatment of pseudomembranous colitis

ALS-4: POTENTIALLY A COMPLEMENTARY THERAPEUTIC TO VANCOMYCIN

- As a combination therapy to overcome the shortcomings of vancomycin
- · ALS-4 can potentially complement other bactericidal antibiotics as well, therefore ALS-4 is not a direct competitor of antibiotics
- Synergistic effects of other drugs with vancomycin against MRSA has been demonstrated previously with β -lactam antibiotics and vancomycin¹³

1. Reproduced from "Companies Take Aim at MRSA Infections" P T. 2016 Feb; 41(2): 126–128; 2. Clin Infect Dis. 2011 Feb 1;52(3):e18-55; 3. Clin Infect Dis. 2006 Jan 1;42 Suppl 1:S5-12; 4. Antimicrob Agents Chemother. 2008 Jan;52(1):192-7; 5. Clin Infect Dis. 2007 Jan 15;44(2):190-6; 6. Clin Infect Dis. 2007 Sep 1;45(5):601-8; 7. J Clin Microbiol. 2011 Oct;49(10):3669-72; 8. Clin Infect Dis. 2007 Sep 15;45 Suppl 3:S191-5; 9. J Clin Microbiol. 2004 Jun;42(6):2398-402; 10. Centers for Disease Control and Prevention. https://www.cdc.gov/hai/settings/lab/vrsa_lab_search_containment.html; 11. J Infect. 2018 Dec;77(6):489-495; 12. StatPearls [Internet]. Treasure Island (FL): StatPearls Publishing; 2019-2018 Nov 18; 13. J Clin Microbiol. 2016 Mar; 54(3): 565-568

17

 $For illustrative \ purposes \ only. \ There \ is \ no \ guarantee \ of \ any \ project \ being \ completed \ or \ having \ a \ specific \ outcome.$



ALS-4: VALUE PROPOSITION

ALS-4 is uniquely poised to tackle multidrug-resistant S. aureus



Brilacidin (Phase II)



Lefamulin



(Phase II)





Exebacase

Prone to resistance

- Bactericidal reagents creates strong selective pressure for resistance
- Antibiotics/bactericides leaked into the ecosystem creates a continuous selective pressure for bacterial resistance

Symbiotics® Treatment

(Gene therapy for bacteria to inactivate antibiotic sensitivity)

Likely extremely costly

- S. aureus has a doubling time of 30 minutes1. To perform efficient gene therapy on bacteria will likely be prohibited by cost
- Can only design therapy for known antibiotic resistant mechanisms



ALS-4

(Anti-virulent drug candidate)

Not prone to resistance

- **Disables bacterial virulence** to facilitate host immune clearance
- Not bactericidal on its own, if exposed to the ecosystem the selective pressure to develop resistance is less significant
- Oral formulation opens up ALS-4 to the preventive market and maintenance therapy. Mainstay of current antibiotic treatments have no oral form for systemic infection
- Does not directly compete with antibiotics

Todar's online textbook of bacteriology: http://textbookofbacteriology.net/growth_3.html
The description of ALS-4 and related conclusory statements on ALS-4 on this slide are based on Aptorum's internal tests/experimentation and has not yet been verified by clinical trials or third party testing.

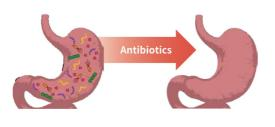


ALS-4: VALUE PROPOSITION

ANTIBIOTIC

- Antibiotic resistance in *S. aureus* has been discovered in most prescribed antibiotics for MRSA1
- Broad spectrum and indiscriminate²
- Commonly affect normal flora, may lead to superinfection in case of drug resistance³

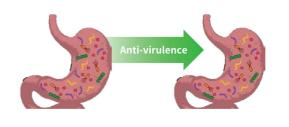
INDISCRIMINATE CLEARANCE



ANTI-VIRULENCE (ALS-4)

- Not bactericidal, potentially less selective pressure and much less likely for bacteria to develop resistance^{4,5}
- "Disarms" the bacteria by reducing pathogenicity^{4,5,6}
- Bacterial clearing is mediated by host immunity^{4,5}

DIRECTED AGAINST PATHOGEN



1. Refer to slide 8 for complete set of sources; 2. P T. 2016 Feb; 41(2): 126–128; 3. J Infect Dis. 2018 Jan 30;217(4):628-636; 4. Based on Aptorum's internal tests/experimentation and has not yet been verified by clinical trials or third party testing; 5. MBio. 2017 Sep 5;8(5). pii: e01224-17; 6. J Exp Med. 2005 Jul 18;202(2):209-15.

19

For illustrative purposes only. There is no guarantee of any project being completed or having a specific outcome.



ALS-4: MECHANISM OF ACTION

ALS-4 inhibits a key enzyme in the biosynthesis of staphyloxanthin¹

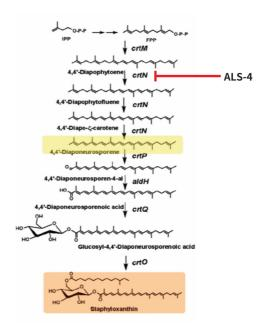


Figure adapted from MBio. 2017 Sep 5;8(5). pii: e01224-17.
The description of ALS-4 and related conclusory statements on ALS-4 on this slide are based on Aptorum's internal tests/experimentation and has not yet been verified by clinical trials or third party testing.


20

For illustrative purposes only. There is no guarantee of any project being completed or having a specific outcome.



ALS-4: MECHANISM OF ACTION

ALS-4 inhibits S. aureus pigment production with an $IC_{50} = 20$ nM

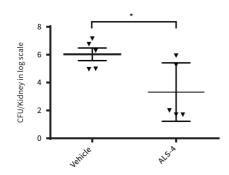




ALS-4: IN VIVO EFFICACY

ALS-4 inhibits S. aureus pigment production with an $IC_{50} = 20$ nM

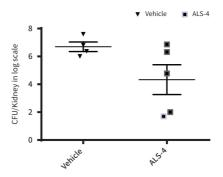
ACUTE TREATMENT



Compound concentration: 1 mM

Inoculum: 5 X 10⁶ per mouse Treatment: twice for first 7 days First inject: 30 min after infection

DELAYED TREATMENT



Compound concentration: 1 mM

Inoculum: 2 X 10⁷ per mouse Treatment: twice for 7 days First inject: 11 days after infection

Based on Aptorum's internal tests/experimentation and has not yet been verified by clinical trials or third party testing. Applies to all content on this slide.



OUR LEADING CANDIDATE ALS-4 PRESENTS A UNIQUE OPPORTUNITY TO TACKLE INFECTIOUS DISEASES

REVOLUTIONARY ANTI-VIRULENCE APPROACH

Award-winning approach to tackle a huge global unmet need: bacterial infections caused by Staphylococcus aureus including MRSA

EXCELLENT TRACTION TOWARDS IND FILING

Good progress on IND-enabling studies, with the expected IND filing in Q1/2 2020

1ST PLACE. INNOVATION ACADEMY CATEGORY, ICPIC 2017



- Awarded to the Company's Hong Kong team, led by **Dr. Richard KAO**
- For the revolutionary concept of applying chemical genetics to tackle MRSA infection, which forms the scientific basis of ALS-2, ALS-3 and ALS-4

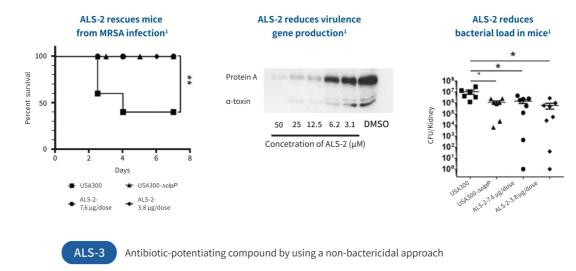
ALS-2 & ALS-3

Additional anti-virulence, non-bactericidal therapeutics for the treatment of infections caused by Gram Positive bacteria

ALS-2

For illustrative purposes only. There is no guarantee of any project being completed or having a specific outcome.

Anti-virulence compound that suppresses multiple unrelated virulence factors in S. aureus¹



1. Proc Natl Acad Sci U S A. 2018 Jul 31;115(31):8003-8008

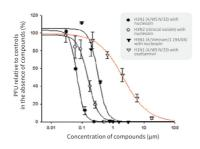
24

ALS-1: TARGETING A NOVEL DRUGGABLE TARGET

ALS-1 INHIBITS INFLUENZA A NUCLEOPROTEIN (NP)


- NP is the most abundantly expressed protein during the course of an infection¹. Its primary function is to encapsidate the virus genome for RNA transcription, replication and packaging. It is also a key adapter molecule between virus and host processes¹
- ALS-1, by targeting NPs, acts upstream of Neuraminidase inhibitors such as Tamiflu, which target the last stage (budding) of the viral life cycle². This novel mechanism distinguishes ALS-1 from all other currently marketed antiviral drugs³

ALS-1 outperforms Tamiflu® (oseltamivir, in red) in vitro with a lower IC₅₀²



This figure shows the concentration dependence of ALS-1 in reducing the plaque-forming unit (plu, a measure of number of infectious virus particulates) of human H1N1, H3N2 and H5N1 influenza viruses. The (E_{so} for these viruses is between 0.1-1 μ M.

ALS-1 inhibited viral growth up to 6 hours after infection, indicating antiviral activities reside on post-entry and post-nuclear events²



This figure shows that MDCK cells were infected and ALS-1 $(1 \, \mu M)$ was added before infection $(-1 \, h)$, at the time of infection $(0 \, h)$ and at 1, 2, 4, 6 and 8 hour after infection as indicated. (+) control without ALS-1

1. J Gen Virol. 2002 Apr;83(Pt 4):723-34; 2. Nat Biotechnol. 2010 Jun;28(6):600-5; 3. Refer to the next slide "ALS-1: A Unique Antiviral Therapeutic Against Influenza A".



ALS-1: A UNIQUE ANTIVIRAL THERAPEUTIC AGAINST INFLUENZA A

INFLUENZA A

- WHO estimates ~1 billion people are infected and up to 500,000 people die from influenza each year¹
- There are four types of influenza viruses: influenza A, B, C, D. Influenza A causes the most serious disease in humans and is the most common cause of seasonal flu epidemics and pandemics¹

TREATMENTS FOR INFLUENZA A²

Recommended by the CDC for the 18/19 season

Drug (Trade name)	Class	Mechanism	Route of Administration	Notes
Oseltamivir (Tamiflu)	Neuraminidase	Prevents viral release from host	Oral	Most commonly prescribed, oseltamivir (Tamiflu) was approved in 1999 ³ . Almost 100% of the 08/09 seasonal H1N1 viruses in the US were resistant to oseltamivir ^{4,5,6,7,8,9} .
Zanamivir (Relenza)	inhihitor	cell	Inhalation / IV	Resistance against other neuraminidase inhibitors are rapidly
Peramivir (Rapivab)			IV	rising ¹⁰
Baloxavir marboxil (Xofluza)	Cap-dependent endonuclease inhibitor	Prevents viral RNA replication	Oral	Recently approved in October 2018 ¹¹ . According to FDA, baloxavir beat placebo but not oseltamivir (Tamiflu) on the alleviation of symptoms ¹²
Adamantanes incl. amantadines and rimantadines	M2 inhibitor	Prevents intracellular uncoating of the virus's shell	Oral	Not recommended due to >99% resistance among circulating viruses ²

1. World Health Organization. Influenza (seasonal)—Fact sheet No 211. 2014. www.who.int/mediacentre/factsheets/fs211/en; 2. Influenza Antiviral Medications: Summary for Clinicians. CDC. https://www.cdc.gov/flu/professionals/antivirals/summary-clinicians.htm; 3. https://www.accessdata.fda.gov/drugsatfda_docs/nda/99/21087_Tamifluc/fm; 4. N Engl J Med. 2006 Nov 23;355(21):2174-7; 5. Science. 2006 Apr 21;312(5772):389-91; 6. N Engl J Med. 2009 Mar 5;30(10):953-67; J JMAD. 2009 Mar 1;301(10):1034-41; 8. Science. 2009 Mar 2:061-19; Curr Opin Infect Dis. 2008 Dec;21(6):652-638; 10. Acta Biochim Pol. 2014;61(3):595-8; 11. https://www.accessdata.fda.gov/drugsatfda_docs/nda/2018/2108540rig1s000TOC.cfm; 12. https://www.fda.gov/news-events/press-announcements/fda-approves-new-drug-treat-influenza.



Facilitating Life Science Innovations to Serve Unmet Medical Needs



EXECUTIVE SUMMARY: CLAVES PROJECTS

HUMAN MICROBIOTA

• We live in constant symbiosis with our gut bacteria, and dysbiosis can be the cause to numerous diseases¹

CLAVES TECHNOLOGY

- The Claves technology is designed to physically modulate the chemical signaling of diseases-causing microbiota²
- Highly scalable large molecule technology with over 70 potential therapeutic targets possible for development²
- Claves therapeutics bind target chemicals with high affinity and specificity, they are non-absorbable and expected to be free from any systemic toxicity^{2,3}
- Multiple candidates under development for various indications²

CLS-1: LEAD PROGRAM TARGETING OBESITY

- CLS-1 is the lead program in the Claves projects, intended to target metabolites secreted by the microbiota linked to obesity²
- CLS-1 is also shown to modulate gut microbiota population linked to obesity^{2,3}
- CLS-1 achieves significant weight loss in a mouse model without affecting the gut mucosa, inflammation, and the functions of the liver and kidneys^{2,3}
- Non-absorbable nature of the Claves therapeutics may expedite traditional toxicological studies²
- US FDA IND submission and Phase 1 studies expected to commence in Q4 2020

1. Lancet, 2003 Feb 8;361(9356):512-9; 2. Based on Aptorum's internal tests/experimentation and has not yet been verified by clinical trials or third party testing; 3. Data available in this presentation

LANDSCAPE OVERVIEW: THE HUMAN GUT MICROBIOTA



- Contains 100s of species of microbes
- Constantly producing 1000s of active metabolites
- Some metabolites provides immunological and metabolic benefits
- Dysbiosis (microbial imbalance) is a significant factor in disease

Source: 1. Lancet. 2003 Feb 8;361(9356):512-9; 2. Science. 2012 Jun 8;336(6086):1268-73; 3. Gastroenterology. 2014 May;146(6):1547-53

29

For illustrative purposes only. There is no guarantee of any project being completed or having a specific outcome.



CLS-1: UNMET MEDICAL NEEDS IN OBESITY TREATMENT

OBESITY TREATMENT

- First-line intervention for obesity such as dietary change and increased physical activity often fail in the long term¹
- No consensus regarding the optimal therapy, and existing pharmacotherapy has limited effectiveness and an imperfect safety record¹
- · Gastric bypass surgery is still considered the "gold standard" due to its effectiveness, but only a small fraction of the qualifying population undergoes these procedures because of the associated risks1,2

FDA-approved anti-obesity medications (trade name, company) ³	Mechanism	Common side effects	Other complications
Orlistat (Xenical, Roche)	Reduces fat absorption in the gut	Diarrhea, gas, leakage of oily stools, stomach pain	FDA issued a warning on the possibility of sever liver damage in people taking orlistat. May also cause permanent kidney damage ⁴
Lorcaserin (Belviq, Arena)	q, Arena) Constipation, cough, dizziness, dry mouth, feeling tired, headaches, nausea		May cause complications when taken with antidepressants
Phentermine-topiramate (Qsymia, Vivus)	Suppressing appetite	Constipation, dizziness, dry mouth, taste changes, tingling of hands and feet, insomnia	May lead to birth defects
Naltrexone-bupropion (Contrave, Nalpropion)		Constipation, diarrhea, dizziness, dry mouth, headache, increased blood pressure, increased heart rate, insomnia, liver damage, nausea, vomiting	May not use in conjunction with a variety of medications
Liraglutide (Saxenda, Novo Nordisk)		Constipation, diarrhea, nausea, abdominal pain, headache, increased heart rate	May increase chance of developing pancreatitis
Others (phentermine, benzphetamine, diethylpropion, phendimetrazine)		Dry mouth, constipation, insomnia, dizziness, restlessness, headache, raised blood pressure, increased heart rate, feeling nervous	May not use in conjunction with a variety of medications

1. Obes Surg. 2012 Jun;22(6):956-66; 2. J Am Assoc Nurse Pract. 2017 Oct;29(S1):S30-S42; 3. National Institute of Diabetes and Digestive and Kidney Diseases https://www.niddk.nih.gov/healthinformation/weight-management/prescription-medications-treat-overweight-obesity
4. https://www.forbes.com/sites/melaniehaiken/2012/12/10/popular-weight-loss-drug-may-cause-liver-failure/

CLS-1: VALUE PROPOSITION

CLS-1

- Identified specific microbiota metabolite linked to obesity
- Novel therapeutic that physically modulates microbiota metabolite
- Acts locally in the gut with high affinity and specificity
- Non-absorbable and is expected to be free from any systemic toxicity
- Significant weight loss in an animal study

CLAVES PLATFORM

- Novel platform technology that can be customized to bind a wide variety of microbiota metabolites with high affinity and specificity
- Sustainable pipeline of drug candidates for treatment of multiple indications (see next page)



POSSIBLE INDICATIONS

SYSTEMIC	DIGESTIVE DISEASES	
Obesity	Renal failure	C. difficile infection
Diabetes	Depression	Colorectal cancer
Fatty liver	Parkinsonism	Inflammatory bowel disease
Cardiovascular diseases	Autistic spectrum disorder	Irritable bowel syndrome

All conclusory statements on this slide are based on Aptorum's internal tests/experimentation and has not yet been verified by clinical trials or third party testing.

CLS-1: MARKET OVERVIEW

CLS-1: the lead program in the Claves projects, targeting obesity



RECENT DEALS IN OBESITY TREATMENT

• Boehringer Ingelheim committed up to USD 300m to work with Gubra on obesity treatments

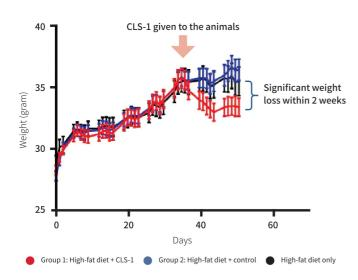
COMPETING DRUGS

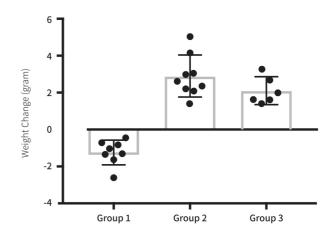
• CLS-1 is a drug candidate for obesity treatment that achieves its effect by modulating the chemical signaling of gut microbiota. There are no obesity treatment drugs on the market using similar mechanism³.

1. World Health Organization. Obesity and overweight fact sheet. https://www.who.int/news-room/fact-sheets/detail/obesity-and-overweight; 2. "Obesity Treatment Market To Reach USD 19.90 Billion By 2026 " (2019). Reports And Data. https://www.globenewswire.com/news-release/2019/06/06/1865530/0/en/Obesity-Treatment-Market-To-Reach-USD-19-90-Billion-By-2026-Reports-And-Data.html; 3. To the extent of our knowledge at the time of writing

CLS-1: EFFICACY IN A MOUSE MODEL

CLS-1 treatment significantly reduces body weight in mice





The above data are based on Aptorum's internal tests and has not yet been verified by clinical trials or third party testing.

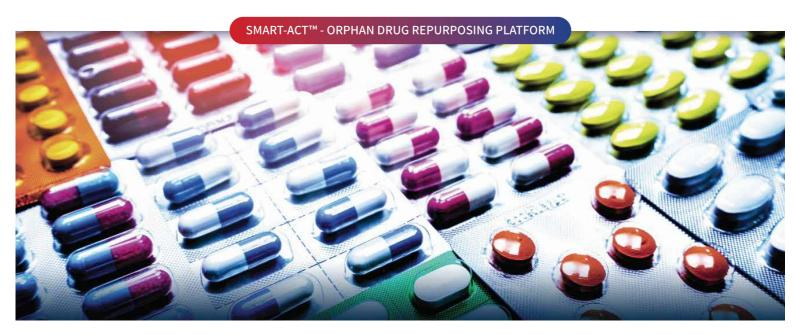
33

For illustrative purposes only. There is no guarantee of any project being completed or having a specific outcome.





Facilitating Life Science Innovations to Serve Unmet Medical Needs



EXECUTIVE SUMMARY



- Smart-ACT™ is a platform technology that repurposes drugs for orphan diseases with unmet clinical needs
- Repurposing drugs greatly reduces time and cost of drug development and clinical trials on average from ~12 years¹ to ~4 years²
- Orphan Designation may, if obtained, enable the sponsor to obtain a number of advantages for the development of the candidate, including fast track procedures for FDA review and smaller scale clinical trials, including at least 7 years of marketing exclusivity (in parallel to any patent protections)³
- Smart-ACT™ has generated **3 ongoing programs with candidate assets in pre-clinical phase**
- SACT-1: lead program targeting neuroblastoma, an aggressive cancer in nerve tissues found mostly in children
- Continuously developing new pipeline candidates with potential targets against up to 7,000 orphan diseases

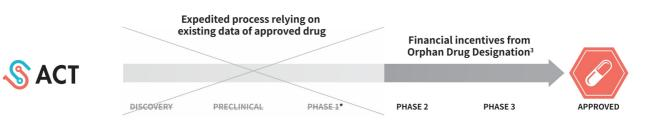
1. JACC Basic Transl Sci. 2016 Jun 27;1(4):277-287; 2. Average time from FDA application to approval of drug, JACC Basic Transl Sci. 2016 Jun 27;1(4):277-287; 3. https://www.fda.gov/industry/developing-products-rare-diseases-conditions



SMART-ACT™: VALUE PROPOSITION

TRADITIONAL DRUG DISCOVERY & DEVELOPMENT





*Subject to the FDA's approval, IND-enabling studies and Phase I for repurposing approved drugs may be expedited

1. Success rate. "Drug Discovery in the 21st Century. How to save time, money and resources while increasing your chances of success." Aptuit. [online]; 2. Success rate. "Clinical Development Success Rates 2006-2015." Biotechnology Innovation Organization (2016). [online]; 3. https://www.fda.gov/industry/developing-products-rare-diseases-conditions.

For illustrative purposes only. There is no guarantee of any project being completed or having a specific outcome.



SMART-ACT™: VALUE PROPOSITION



CONTINUOUS ASSET PIPELINE

- SMART-ACT™ is screening 2,600 approved drugs against a pool of up to 7,000 orphan diseases
- Targeting 5-10¹ candidates each year to enter clinical trials
- Expecting 1st clinical asset in 2020 and 4 clinical assets in total by 2023
- Exit options include out-licensing and third-party collaborations

1. Clinical Development Success Rates 2006-2015. Biotechnology Innovation Organization (2016). [online]; 2. Average time from FDA application to approval of drug. JACC Basic Transl Sci. 2016 Jun 27;1(4):277-287; 3. Nature. 2016 Jun 16;534(7607):314-6; 4. Repurposed drugs have an approval rate of 30%. "Drug Repurposing and Repositioning: Making New Out of Old." DCAT (2016). [online]

For illustrative purposes only. There is no guarantee of any project being completed or having a specific outcome.



SACT-1: DEVELOPMENT

CURRENT Q3 2019 Screening against 3 major therapeutic Computer database Candidate validation 2024 Q4 2019 2020 of chemical on in vitro *In vivo* xenograft Phase 2/3 trial Regulatory structures of 2,600 targets for neuroblastoma efficacy model commencement approval approved drugs neuroblastoma model 20x





Facilitating Life Science Innovations to Serve Unmet Medical Needs



EXECUTIVE SUMMARY

NLS-21

- NLS-2 is a dietary supplement for the relief of menopausal symptoms.
- The bioactive component of NLS-2 is DOI, a novel non-hormonal compound extracted from Chinese Yam
- DOI significantly increased estradiol biosynthesis and aromatase expression in granulosa cells in vitro and in vivo (rat animal model)
- Osteoporosis is frequently associated with menopause. DOI increases the apparent bone mineral density, bone volume fraction and trabecular thickness in an in vivo rat model
- DOI acts in a tissue-specific manner. Upregulation of aromatase, an enzyme involved in the production of estrogen, by DOI was found in ovary but not in other tissue
- DOI does not cause toxicity in vitro based on cell viability in the MTT assay
- Targeting to launch as a dietary supplement in Q1 2020

TIMELINE

Current progress of pipeline programs → Lead Projects → Other Candidates → Projected timeline

Program	Modality	Indication	Formulation	Commercialisation	
DOI (NLS-2)	Supplement	Menopausal symptoms		Q4 2019	

 $1. \, Lancet. \, 2003 \, Feb \, 8; 361 (9356): 512 \cdot 9; \, 2. \, Based \, on \, Aptorum's \, internal \, tests/experimentation \, and \, has not yet been verified by clinical trials or third party testing; \, 3. \, Data available in this presentation and has not yet been verified by clinical trials or third party testing; \, 3. \, Data available in this presentation and has not yet been verified by clinical trials or third party testing; \, 3. \, Data available in this presentation and has not yet been verified by clinical trials or third party testing; \, 3. \, Data available in this presentation and has not yet been verified by clinical trials or third party testing; \, 3. \, Data available in this presentation and has not yet been verified by clinical trials or third party testing; \, 3. \, Data available in this presentation are the party testing and the party testing are the party testing and the party testing are the party testing at the party testing are the party testing at the party testing are the party testing at the party testing at$

40

For illustrative purposes only. There is no guarantee of any project being completed or having a specific outcome.



LANDSCAPE OVERVIEW AND VALUE PROPOSITION

Menopausal syndrome

- Symptoms include hot flashes, mood disorders, night sweats, depression, nervous tension, and insomnia
- Menopause also puts women at increased risk of cardiovascular disease and osteoporosis

Hormone replacement therapy (HRT)

- Hormone replacement therapy restores endogenous estrogen levels using exogenous estrogen and progestin^{1,2,3,4}
- Effective in relieving menopausal symptoms, however HRT is associated with:
- Breast cancer^{5,6,7}

- Ovarian cancer⁵
- Venous thromboembolism⁸
- Stroke⁸
- Endometrial cancer⁹
- Current crisis in shortage of HRT supplies highlights urgent need for alternative treatments 10,11

Currently available dietary supplements

- A widely-marketed type of dietary supplement for menopausal symptoms are plant-based phytoestrogens (a class of isoflavones) $^{\scriptscriptstyle{12}}$ commonly derived from soy, black cohosh and red clover $^{\scriptscriptstyle{12}}$
- Evidence for relief of menopausal symptoms is weak, with a large placebo effect observed in most clinical trials 13,14,15,16
- "Among nonprescription remedies, clinical trial results are insufficient to either support or refute efficacy for soy foods and isoflavone supplements (from either soy or red clover), black cohosh, or vitamin E." -2004 statement from the North American Menopause Society¹⁷

^PTORUM[™] **DOI** supplement

- DOI is a non-toxic novel compound. Proof-of-concept studies demonstrated that DOI stimulated estrogen production via a non-hormonal, tissue-specific mechanism¹⁸
- Aptorum is developing formulation as dietary supplement containing DOI

1. Obstet Gynecol. 2002 Dec;100(6):1209-18; 2. Obstet Gynecol. 2004 Nov;104(5 Pt 1):1042-50; 3. Journal of internal medicine. 256, 361–374. 4. Lancet. 2003; 362:419–427; 5. Womens Health (Lond). 2013 Jan;9(1):59-67; 6. JAMA. 2000; 283:485-491; 7. Lancet. 2003; 362:419-427; 8. J Intern Med. 2004 Nov;256(5):361-74; 9. Obstet Gynecol. 1995 Feb;85(2):304-13; 10. https://www.theguardian.com/society/2019/aug/24/hrt-shortage-uk-women; 11. https://www.bbc.com/news/health-49304163; 12. Front Neuroendocrinol. 2010 Oct; 31(4): 400-419; 13. Mol. Nutr. Food Res. 2009; 53:1084-1097; 14. Inflammopharmacology. 2008; 16:227-229; 15. Expert. Opin. Pharmacother. 2009; 10:1133-1144; 16. J. Nutr. 2003; 133:19835-19865; 17. Menopause. 2004; 11:11-33; 18. Sci. Rep. 5, 10179; doi: 10.1038/srep10179 (2015).



 $For illustrative \ purposes \ only. \ There \ is \ no \ guarantee \ of \ any \ project \ being \ completed \ or \ having \ a \ specific \ outcome.$



MARKET OVERVIEW



1.2_{bn}

- postmenopausal women projected by the year 20301
- 85% of postmenopausal women experience menopause-related symptoms in their lifetime²



USD **2.5** bn

Value of the global menopause treatment market in 2019³

USD 17.1 bn

Value of the global isoflavone supplement market in 2019⁴



CAGR global menopause treatment market (2017-2023)3

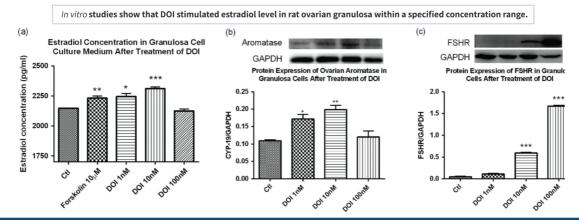
1. World Health Technical Report Series . Research on the Menopause in the 1990's, https://apps.who.int/iris/bitstream/handle/10665/41841/WHO_TRS_866.pdf?sequence=1&isAllowed=y; 2. Symptoms during the perimenopause: prevalence, severity, trajectory, and significance in women's lives, https://www.amjmed.com/article/S0002-9343(05)00885-5/fulltext; 3. Calculated based on the forecasted market size of USD 3bn by 2023 and a forecasted CAGR of 4.2% between 2017-2023. Menopause Treatment Market 2019: https://www.reuters.com/brandfeatures/venture-capital/article?id=119980; 4. Isoflavones Market Size To Reach USD 50.06 Billion By 2025. https://www.grandviewresearch.com/press-release/global-isoflavones-market. (Isoflavones are naturally occurring compounds found in a wide variety of plants. The isoflavones supplement market is the main menopausal supplement market.)



DOI - A CHINESE YAM EXTRACT TO ADDRESS MENOPAUSAL SYNDROME

DOI, a novel bioactive peptide with estrogen-stimulating activity¹

- $\bullet \quad \text{Discovered an estrogen-stimulating activity from an extract obtained from the Chinese yam, Dioscorea opposita Thumb}\\$
- Identified and isolated a novel bioactive component, DOI, which conferred the estrogen-stimulating activity¹
- DOI significantly increased estradiol biosynthesis and aromatase expression in granulosa cells
- The upregulation of aromatase, an enzyme involved in the production of estrogen, by DOI was found in ovary but not in other cells/tissues



(a) Stimulatory activity of DOI on estrogen biosynthesis in granulosa cells. Protein expression of (b) aromatase and (c) follicle-stimulating hormone receptor (FSHR) in ovarian granulosa cells. Results are expressed as means ± SEM (n = 3). *P < 0.05, **P < 0.01, ***P < 0.001 compared with the control group (unpaired t-test). (Adopted from Science Report (5:10179, 2015))

1. Sci. Rep. 5, 10179; doi: 10.1038/srep10179 (2015). This source applies to all the content on this slide.

43

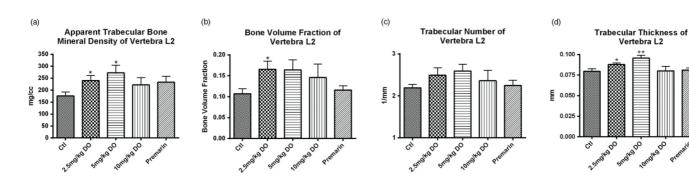
 $For illustrative \ purposes \ only. \ There \ is \ no \ guarantee \ of \ any \ project \ being \ completed \ or \ having \ a \ specific \ outcome.$



DOI - A CHINESE YAM EXTRACT TO ADDRESS MENOPAUSAL SYNDROME

DOI and bone density¹

• DOI in old female SD rats demonstrated an increase in the apparent bone mineral density, bone volume fraction and trabecular thickness by microCT scanning



(a) Serum estradiol, (b) apparent trabecular bone mineral density, (c) bone volume fraction of Sprague Dawley rats after treatment with DOI for 2, 4, and 6 weeks. Results are expressed as means ± SEM (n = 6; except Premarin group, where n = 3). *p < 0.05, **p < 0.01 compared with the control group (unpaired t-test).

 $1.\,Sci.\,Rep.\,5,\,10179; doi:\,10.1038/srep10179\,\,(2015).\,This source applies\,to\,all\,the\,content\,on\,this\,slide$

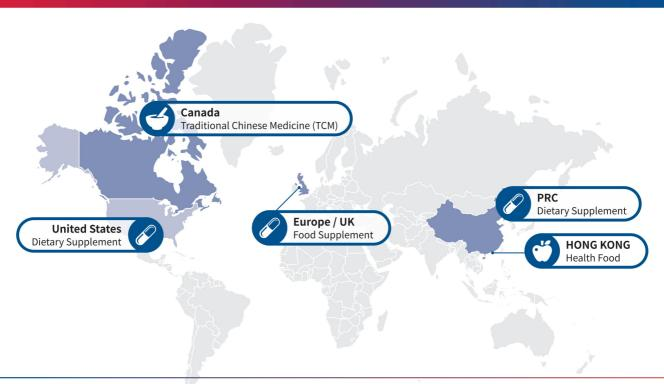
44

 $For illustrative \ purposes \ only. \ There \ is \ no \ guarantee \ of \ any \ project \ being \ completed \ or \ having \ a \ specific \ outcome.$



Jongkg DO

REGULATORY INFORMATION

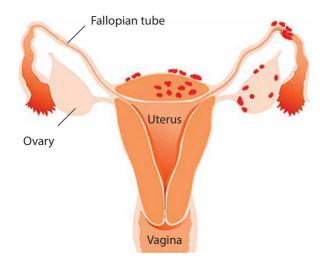


45

For illustrative purposes only. There is no guarantee of any project being completed or having a specific outcome.



NLS-1: TREATMENT OF ENDOMETRIOSIS WITH A NON-HORMONAL APPROACH



In in vivo rat models, DOI is shown to stimulate estradiol level and induce estrogen-related gene expressions¹

A chronic gynecological disorder affecting 10% of woman during reproductive ages with 176 million known cases worldwide¹

Medical Problem²

- chronic pelvic pain
- dysmenorrhea
- Infertility ectopic pregnancy
- miscarriage

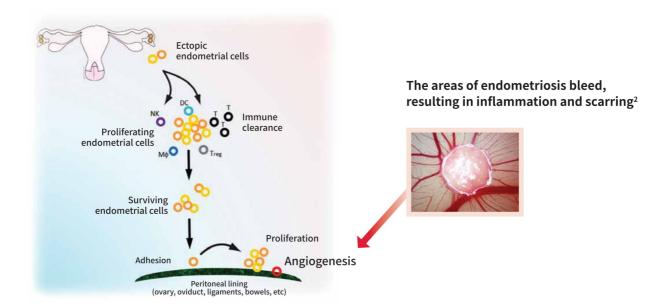
 $1. \ Endometrios is, org: Facts about endometrios is, http://endometrios is, org/resources/articles/facts-about-endometrios is/; \\ 2. \ J. Assist Reprod Genet. 2010 Aug; \\ 27(8):441-7. \\ 27(8):441-7. \\ 38(1):481-7. \\ 48(1):481-7.$

46

For illustrative purposes only. There is no guarantee of any project being completed or having a specific outcome.



NLS-1: PATHOPHYSIOLOGY



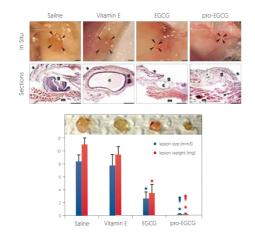
 $1. The figure is modified from Hum Reprod Update. 2011 Nov-Dec; 17(6): 829-47; 2. \ J Assist Reprod Genet. 2010 Aug; 27(8): 441-7. \\$

47

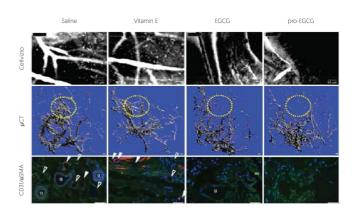
For illustrative purposes only. There is no guarantee of any project being completed or having a specific outcome.



NLS-1: A POTENT ANTI-ANGIOGENESIS AGENT FOR ENDOMETRIOSIS IN MICE



Studies utilizing mouse endometriosis models demonstrated that administration of NLS-1 resulted in greater reductions in the size and weight of lesions than Vitamin E, EGCG or the control without any treatment molecule.



Studies utilizing mouse endometriosis models demonstrated that administration of NLS-1 resulted in greater reductions in angiogenesis than Vitamin E, EGCG or the control without any treatment molecule.

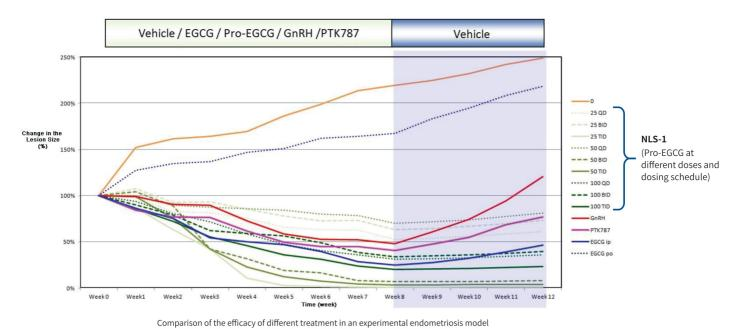
All content on this slide is adapted from Angiogenesis. 2013 Jan;16(1):59-69.

48


For illustrative purposes only. There is no guarantee of any project being completed or having a specific outcome.



NLS-1: EFFICACY IN AN ANIMAL MODEL







RECENT BUSINESS UPDATE

SEPTEMBER 9, 2019	Aptorum Group has initiated IND-enabling studies for its ALS-4 small molecule candidate against <i>S. aureus</i> including MRSA
	Aptorum Group commenced the preclinical development of two novel drug candidates, CLS-1 and SACT-1, for indications in Obesity and Neuroblastoma respectively
May 6, 2019	Aptorum Group's Subsidiary, Claves Life Sciences Limited, established a novel therapeutic platform for treatment of various diseases via modulation of the chemical signaling relating to gut microbiota
April 24, 2019	Aptorum Group, Aeneas Capital Limited, and A*ccelerate Technologies Pte Ltd, the enterprise office of the Agency for Science, Technology and Research (A*STAR), signed a USD 90 million agreement to co-create local deep tech start-ups in the healthcare and life sciences sector
April 24, 2019	Aptorum Group established Smart Pharma to focus on computational repurposed drug discovery for orphan and unmet diseases

ALS-4: PROJECTED SALES

A highly-specific, anti-virulent drug candidate¹, ALS-4's pricing will be in contrast with the low pricing of generic antibiotics (e.g. vancomycin)²

Invasive MRSA ³	US	EU	PRC	JP	RoW	Global
Infection rate	0.029%	0.029%	0.029%	0.029%	0.029%	0.029%
Treatment penetration rate	100%	100%	80%	100%	30%	50%
Peak patient volume share	80%	70%	50%	80%	50%	57%
ASP at launch (USD)	20,000	10,000	6,000	10,000	3,000	7,705
Patients covered at peak sales ('000)	86	159	222	28	266	762
Peak sales (USDm)	1,716	1,594	1,335	284	799	5,722

S. Aureus excl. invasive MRSA ³	US	EU	PRC	JP	RoW	Global
Infection rate	0.036%	0.036%	0.036%	0.036%	0.036%	0.036%
Treatment penetration rate	100%	100%	80%	100%	30%	50%
Peak patient volume share	20%	15%	10%	20%	5%	10%
ASP at launch (USD)	20,000	10,000	6,000	10,000	3,000	9,067
Patients covered at peak sales ('000)	26	42	55	9	33	165
Peak sales (USDm)	529	421	329	87	99	1,465

^{1.} MBio. 2017 Sep 5;8(5). pii: e01224-17 and based on Aptorum's internal tests/experimentation and has not yet been verified by clinical trials or third party testing; 2. P T. 2016 Feb; 41(2): 126–128; 3. All projected figures on this slide are internal estimates.

INCOME STATEMENT SUMMARY (U.S. GAAP)¹

	SIX MONTHS E (UNAU		YEAR ENDED DECEMBER 31,	MARCH 1, 2017 THROUGH DECEMBER 31,	
	2019 2018		2018	2017	
	USD	USD	USD	USD	
Revenue	239,792	26,662	383,450	-	
Research and development expenses	(2,714,217)	(1,342,179)	(3,101,432)	(2,560,323)	
General and administrative fees	(3,232,916)	(2,238,025)	(4,919,626)	(1,480,093)	
Legal and professional fees	(2,008,774)	(1,063,032)	(1,811,770)	(1,395,490)	
Net loss attributable to Aptorum Group Limited	(9,088,471)	(5,488,372)	(14,831,723)	(2,547,462)	
Net loss per share – basic and diluted	(0.31)	(0.20)	(0.53)	(0.09)	
Interest (expense) income, net ²	(3,678,566)	(301,362)	(4,458,191)	44,269	
Depreciation and amortization	(585,701)	(209,267)	(682,902)	(58,903)	
Share based compensation expenses	(593,806)	-	-	-	

- 1. The following slide contains selected information for the Company's income statement. Please see the Company's most recently filed Form 20-F and Form-1/A for the Company's complete financial statements.
- 2. During the six months ended June 30, 2019 and year ended December 31, 2018, the net interest expenses included USD 3.1 M and USD 2.4 M, respectively, amortization of beneficial conversion feature which are non-cash items.

SELECTED BALANCE SHEET ITEMS (U.S. GAAP)¹

	June 30 2019 (unaudited)	December 31 2018	December 31 2017
	USD	USD	USD
Cash, restricted cash and marketable securities	6,135,837	27,121,576	18,698,455
Total current assets	7,742,644	28,722,941	20,283,399
Property, plant and equipment, net	5,777,657	4,260,602	346,587
Total assets	24,730,370	45,074,640	31,559,982
Convertible debts	-	(10,107,306)	(480,000)
Warrant liabilities	-	(753,118)	-
Total current liabilities	(597,141)	(12,184,865)	(1,330,734)
Total liabilities	(718,082)	(12,328,738)	(1,330,734)
Total equity attributable to the shareholders of Aptorum Group Limited	24,942,586	33,114,435	30,243,293
Working Capital ^{2,3}	7,145,503	16,538,076	18,952,665

Notes:

^{1.} The following slide contains selected information for the Company's balance sheets. Please see the Company's most recently filed form 20-F and Form F-1/A for the Company's complete financial statements.
2. Current assets less current liabilities.
3. As of September 2019, Aptorum Group has access to over USD15m in working capital from shareholder support



APTORUM GROUP LIMITED

investor.relations@aptorumgroup.com

T +852 2117 6611

F +852 2850 7286



Aptorum Group Has Initiated IND-Enabling Studies For Its ALS-4 Small Molecule Candidate For The Treatment Of Infections Caused By Staphylococcus Aureus Including MRSA

New York, September 9, 2019 – Aptorum Group Limited (Nasdaq: APM) ("Aptorum Group"), a biopharmaceutical company focused on the development of novel therapeutics to address global unmet medical needs, announces that it has initiated investigational new drug (IND)-enabling studies for ALS-4, a small drug molecule candidate indicated for the treatment of infections caused by Staphylococcus aureus (or "S. aureus") including methicillin-resistant Staphylococcus aureus (MRSA, i.e., one of the commonly known "super-bugs") based on a novel anti-virulence approach.

The ALS-4 candidate has been progressing well and the first series of GLP toxicology studies have been completed through an appointed North American based contract research organization (CRO). In particular, ALS-4 candidate did not show any mutagenicity in the *in vitro* Ames tests. ALS-4 development is on track and the company targets to submit the related IND in the first half year of 2020 and a hybrid Phase 1 clinical study is currently planned in North America with both healthy volunteers and patients to obtain preliminary efficacy readout.

S. aureus is a bacteria which is a leading cause of blood, lung, skin, bone and device-related infections, as well as toxin-related diseases¹. It is estimated that patients with S. aureus bacteremia have an average mortality rate of 30%² and that it is responsible for causing more deaths than AIDS, tuberculosis and viral hepatitis combined³. MRSA and vancomycin-intermediate and resistant S. aureus have also been classified by the World Health Organization (WHO) as high priority pathogens for research and development⁴.

About ALS-4

ALS-4 is a small molecule drug candidate that is believed to inhibit dehydrosqualene desaturase of S. aureus (incl. MRSA) which is involved in the generation of staphyloxanthin, a commonly visible "golden pigment" covering the bacteria and is primarily responsible for the bacteria's resistance to attack from reactive oxygen species (ROS) deployed by phagocytic cells and neutrophils⁵. On this basis, ALS-4 is not bactericidal and through inhibiting the production of staphyloxanthin, S. aureus becomes highly susceptible to the host's immune clearance. ALS-4 deploys a novel approach towards the treatment of bacterial infection which is significantly different from the bactericidal approach found in most current antibiotics that are experiencing increasing drug resistance issues.

About Aptorum Group Limited

Aptorum Group Limited (Nasdaq: APM) is a pharmaceutical company dedicated to developing and commercializing novel therapeutics to tackle unmet medical needs. Aptorum Group is pursuing therapeutic projects in neurology, infectious diseases, gastroenterology, oncology and other disease areas.

¹ Clin Microbiol Rev. 2015 Jul;28(3):603-61.

² Clin Microbiol Rev. 2012 Apr;25(2):362-86

³ van Hal et al. Clin Microbiol Rev 2012

 $^{^4\,}https://www.who.int/news-room/detail/27-02-2017-who-publishes-list-of-bacteria-for-which-new-antibiotics-are-urgently-needed and the contraction of the contract$

⁵ mBio 2017 8(5): e01224-17

For more information about Aptorum Group, please visit www.aptorumgroup.com.

Disclaimer and Forward-Looking Statements

This press release includes statements concerning Aptorum Group Limited and its future expectations, plans and prospects that constitute "forward-looking statements" within the meaning of the Private Securities Litigation Reform Act of 1995. For this purpose, any statements contained herein that are not statements of historical fact may be deemed to be forward-looking statements. In some cases, you can identify forward-looking statements by terms such as "may," "should," "expects," "plans," "anticipates," "could," "intends," "target," "projects," "contemplates," "believes," "estimates," "predicts," "potential," or "continue," or the negative of these terms or other similar expressions. Aptorum Group has based these forward-looking statements, which include statements regarding projected timelines for application submissions and trials, largely on its current expectations and projections about future events and trends that it believes may affect its business, financial condition and results of operations. These forward-looking statements speak only as of the date of this press release and are subject to a number of risks, uncertainties and assumptions including, without limitation, risks related to its announced management and organizational changes, the continued service and availability of key personnel, its ability to expand its product assortments by offering additional products for additional consumer segments, development results, the company's anticipated growth strategies, anticipated trends and challenges in its business, and its expectations regarding, and the stability of, its supply chain, and the risks more fully described in Aptorum Group's Form 20-F and other filings that Aptorum Group may make with the SEC in the future. As a result, the projections included in such forward-looking statements are subject to change. Aptorum Group assumes no obligation to update any forward-looking statements contained in this press release as a result of new information, future events or otherwise.

Contact Investors:

Tel: +852 2117 6611

Email: investor.relations@aptorumgroup.com

Media:

Tel: + 852 2117 6611

Email: info@aptorumgroup.com



Aptorum Group Announces the Development of Microbiome Drug Candidate Targeting Obesity and Repurposed Drug Candidates Targeting Neuroblastoma

New York, September 9, 2019 – Aptorum Group Limited (Nasdaq: APM) ("Aptorum Group"), a biopharmaceutical company focused on the development of novel therapeutics to address global unmet medical needs, announces the development of two preclinical drug candidates which target obesity and neuroblastoma, respectively.

About CLS-1: Treatment of obesity via modulation of chemical signaling relating to gut microbiota

Under the recently-announced microbiota modulation platform operated by Aptorum Group's wholly-owned subsidiary Claves Life Sciences Limited, we have commenced the preclinical development of macromolecule candidate CLS-1 targeting the treatment of obesity. CLS-1 is undergoing lead optimization and is expected to progress into the IND enabling stage in 2020.

The prevalence of obesity continues to escalate globally; however, there is no current optimal therapy for this condition¹. For the majority of obese patients, conventional medical therapies (i.e., diet, exercise, behavioral counseling) often have a high failure rate for the long term². We believe current pharmacotherapy has limited efficacy and is associated with substantial safety issues, and this will provide immeasurable market opportunity for CLS-1.

Chemical signaling of gut microbiota is known to be one of the major causes of obesity¹. CLS-1 is an orally administered non-absorbable macromolecule that modulates the metabolite excreted by gut microbiota with high affinity and specificity. In this way, we believe the absorption of this particular metabolite, which is linked to obesity, can be inhibited.

Aptorum Group is also pursuing two further indications based on the modulation of microbiota based chemical signaling involving the above large molecule technology, which we believe to be highly scalable and we hope to be making further announcements regarding our efforts in due course.

¹ Protein Cell. May; 9(5): 397–403.

² Obes Surg. 2012 Jun;22(6):956-66

About SACT-1: Repurposed Drug Candidates for the Treatment of Neuroblastoma

Under the recently announced Smart-ACTTM computational drug discovery platform operated by our wholly-owned subsidiary Smart Pharma Group, Aptorum Group has completed computational screening of approximately 1,615 marketed drugs against 3 therapeutic target proteins to potentially tackle poor prognosis of neuroblastoma, i.e., a rare type of children's cancer that forms in certain types of nerve tissue and most frequently in the adrenal glands as well as spine, chest, abdomen or neck, especially in children³. For the high-risk group, the 5-year survival rate of this condition is around 40-50% as observed by the American Cancer Society.⁴ Aptorum Group has identified an array of repurposed candidates and has proceeded to evaluate them in cell-based and animal models in order to validate the candidates' usage for such new indication and potential efficacies.

Aptorum Group is also pursuing two further indications under the Smart-ACTTM drug discovery platform and hopes to be making further announcements regarding our research in due course.

About Aptorum Group Limited

Aptorum Group Limited (Nasdaq: APM) is a pharmaceutical company dedicated to developing and commercializing novel therapeutics to tackle unmet medical needs. Aptorum Group is pursuing therapeutic projects in neurology, infectious diseases, gastroenterology, oncology and other disease areas.

For more information about Aptorum Group, please visit www.aptorumgroup.com.

About Claves Life Sciences Limited

Claves Life Sciences Limited is a wholly-owned therapeutics subsidiary of Aptorum Group Limited. Claves focuses on the clinical development of therapeutic candidates related to the field of gastroenterology. The potential candidates under review and potentially developed focus on the modulation of gut microbiota-derived metabolites, for the prevention or treatment of diseases. Claves is also exploring a gut microbiota modulation platform that can generate novel customized candidates capable of fine-tuning levels of gut metabolites, potentially treating a wide range of medical conditions.

About Smart Pharma Group

Smart Pharma Group includes Smart Pharmaceutical Limited Partnership, SMTPH Limited and its subsidiaries. The Smart Pharma Group is wholly owned by Aptorum Group Limited. Smart Pharma Group focuses on systematically repurposing existing approved drugs for the treatment of a large array of orphan diseases. Smart Pharma Group conducts both computational based screening and preclinical validations in advancing the development of its repurposed candidates.

For more information about Smart Pharma Group, please visit www.smtph.com.

Disclaimer and Forward-Looking Statements

This press release includes statements concerning Aptorum Group Limited and its future expectations, plans and prospects that constitute "forward-looking statements" within the meaning of the Private Securities Litigation Reform Act of 1995. For this purpose, any statements contained herein that are not statements of historical fact may be deemed to be forward-looking statements. In some cases, you can identify forward-looking statements by terms such as "may," "should," "expects," "plans," "anticipates," "could," "intends," "target," "projects," "contemplates," "believes," "estimates," "predicts," "potential," or "continue," or the negative of these terms or other similar expressions. Aptorum Group has based these forward-looking statements, which include statements regarding projected timelines for application submissions and trials, largely on its current expectations and projections about future events and trends that it believes may affect its business, financial condition and results of operations. These forward-looking statements speak only as of the date of this press release and are subject to a number of risks, uncertainties and assumptions including, without limitation, risks related to its announced management and organizational changes, the continued service and availability of key personnel, its ability to expand its product assortments by offering additional products for additional consumer segments, development results, the company's anticipated growth strategies, anticipated trends and challenges in its business, and its expectations regarding, and the stability of, its supply chain, and the risks more fully described in Aptorum Group's Form 20-F and other filings that Aptorum Group may make with the SEC in the future. As a result, the projections included in such forward-looking statements are subject to change. Aptorum Group assumes no obligation to update any forward-looking statements contained in this press release as a result of new information, future events or otherwise.

Contact Investors:

Tel: +852 2117 6611

Email: investor.relations@aptorumgroup.com

Media:

Tel: + 852 2117 6611

Email: info@aptorumgroup.com

 $^{^3}$ https://www.cancer.gov/publications/dictionaries/cancer-terms?expand=N

 $^{^4\,}See\ https://www.cancer.org/cancer/neuroblastoma/detection-diagnosis-staging/survival-rates.html.$